

DESCRIPTION

THE PARKSIDE RESIDENCE IS BRIMMING WITH ELEGANCE, INSIDE AND OUT! THE LIVING AND DINING CATER SOPHISTICATION AMPLIFIED BY THE EXPOSED BEAMS, FIREPLACE, AND TALL WINDOWS. THE MASTER SUITE GREETS ONE WITH GRACE AND HARMONY AS IT DISPENSES IMMEDIATE VIEWS TO THE SITE FROM THE ENTRY. THE STAIRWELL LEADS ONE UP TO A GALLERY/LOFT SPACE ACCENTUATING THE SECOND FLOOR ENTRY WITH VIEWS TO THE SITE. THE SEEMINGLY ENDLESS PORCHES WRAP THE EXTERIOR TO PROVIDE MAXIMUM OPPORTUNITY TO SURROUND ONE'S SELF IN THE LANDSCAPE.

AREA CALCULATIONS

FIRST FLOOR CONDITIONED
2,214 SQ FT

SECOND FLOOR CONDITIONED
1,322 SQ FT

TOTAL CONDITIONED
3,536 SQ FT

FIRST FLOOR UNDER ROOF
3,283 SQ FT

SECOND FLOOR UNDER ROOF
2,030 SQ FT

TOTAL UNDER ROOF
5,313 SQ FT

OVERALL DIMENSIONS

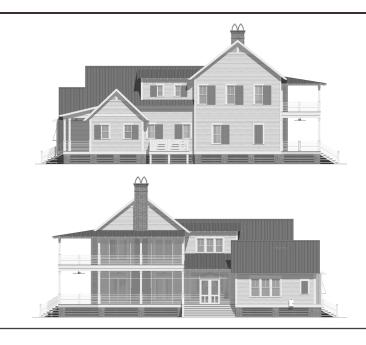
OVERALL WIDTH
79' - 9"
OVERALL DEPTH
45' - 11"

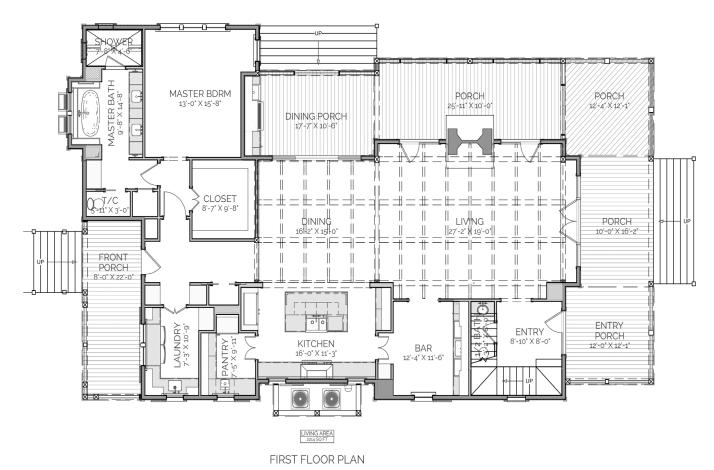
HIGHLIGHTS

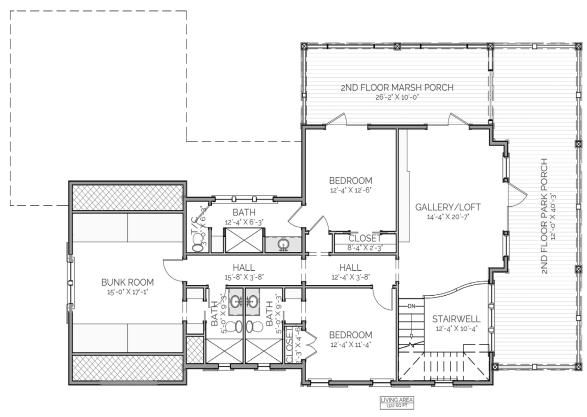
- 2 Story 4 1/2 Bath 3 BedroomGallery/Loft• Bunk Room
- PANTRY BAR EXPOSED BEAMS
- LAUNDRY DOUBLE SIDED FIREPLACE











SECOND FLOOR PLAN

Parkside

RESIDENCE

THIS IS PROPERTY OF LAKE + LAND STUDIO, LLC. THIS IS NOT A CONSTRUCTION DOCUMENT AND MAY NOT BE USED OR REPRODUCED WITHOUT THE PERMISSION OF LAKE + LAND STUDIO, LLC.

LAKE + LAND STUDIO, LLC

HATTIESBURG, MS 601.336.8114 WWW.LAKEANDLANDSTUDIO.COM LAKEANDLANDSTUDIO@GMAIL.COM